CATCHES & LATCHES



MAGNETIC TOUCH LATCH











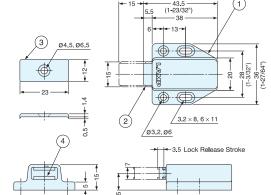


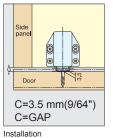
- · Push to latch/unlatch.
- · Eliminates need for handles or knobs.
- Note: For overlay and inset doors, allow a 3.5mm (9/64") gap between door and cabinet frame for pushing room.
 Only ML-80/WHT and ML-80/BRN are ROHS compliant.

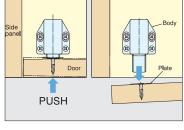












Item No.	RoHS	Magnetic Force (kg)	Weight (g)	Box (pcs)	Carton (pcs)
ML-80/WHT	Yes	1.6 (3.5 lbs)	22	20	400
ML-80/BRN	165				
ML-80/BLK	No				

İ	No.	. Part Name Material		Finish/Color	
ĺ	1	Body	ABS	White (WHT), Brown (BRN), Black (BLK)	
ĺ	2	Latch	Steel	Yellow Zinc Chromate	
	3	Counterplate	Sieei	Tellow Zille Chilomate	
ĺ	4	Magnet	Ferrite	-	

MAGNETIC TOUCH LATCH (LONG STROKE)





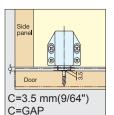
ML-120

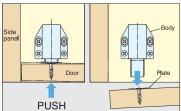


Closed position (ML-120/WHT)

Opened position (ML-120/BRN)

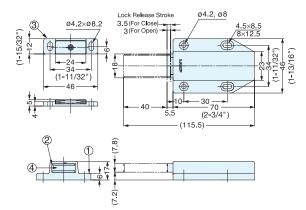
Opened position (ML-120/BLK)





Installation Item No Magnetic Force (kg) Weight (g) Box (pcs) Carton (pcs) ML-120/WHT ML-120/BRN 2.4 (5.3 lbs) 53 20 240 ML-120/BLK

- Long stroke for medium size doors.Push to latch/unlatch.
- · Eliminates need for handles or knobs.
- Note: Allow a 3.5 mm (1/8") gap between door and cabinet frame for pushing room.
- CPSIA Compliant for furniture.



No.	Part Name	Material	Finish/Color	
1	Body	ABS	White (WHT)/Brown (BRN)/Black (BLK)	
2	Latch	Steel	Yellow Zinc Chromate	
3	Counterplate	Sieei	Tellow Zinc Chromate	
4	Magnet	Ferrite	-	